

access floor service outlet boxes

with RCD protection

access floor service outlet boxes

technical information



Selection charts **p. 26-27**Dimensions and technical information **(opposite)**

Electrak floor boxes are available with various RCD protection options and can be supplied pre-wired to powertrack tap-offs

Pack	Cat. Nos.	Floor boxes with RCD protection and 2 x TSSO		
		Boxes contain 1 spare 75 mm width compartment		
1	CR4400	Includes standard sockets		
1	CR4401	Includes low noise sockets		
		Pre-wired RCD protected floor boxes		
		Boxes contain RCD and 2 x TSSO with 1 spare 75 mm compartment		
1	CR4402	Pre-wired with Cat. No. DP1332 tap-off		
1	CR4403	Pre-wired with Cat. No. DP1532 tap-off		
1	CR4412	Pre-wired with Cat. No. JP2332 tap-off		
1	CR4413	Pre-wired with Cat. No. JP2532 tap-off		

■ Floor boxes

Dimensions

Lid can accommodate carpets up to 6 mm depth Accessory plates are 172 mm long, with 162 mm fixing centres

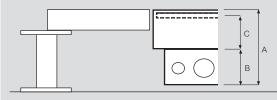
Materials

Lid and trim mouldings are precision engineered from hard wearing durable ABS. Lid is reinforced with a galvanised mild steel plate Mounting frame and box base – 0.9 mm thick galvanised steel Floor service unit conforms to IEC-61534-22

Each compartment has 2 entries for 20 mm and 2 entries for 25 mm flexible conduits

Grey mouldings. Alternative colours available to special order Grey plates

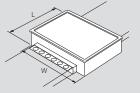
Dimensions from top of floor tile into floor void




A (mm)	Accessory box depth (mm)	Underside lid to top of accessory (plug clearance) (mm)
75	35	35
85	45	35
110	45	60

Screed floor boxes

Compartment	W (mm)	L (mm)
3C	350	245
4C	350	245



To install access floor box



Cut hole in raised floor tile, lower complete box into aperture and push firmly down

Floor tile cut-out dimensions

2 compartment : 263 mm x 203 mm¹ 3 and 4 compartment : 340 mm x 203 mm¹ Floor cut-out aperture is the same for single base or separate

compartment base

To fit carpet:

Detach lid and trim assembly by lifting the blue locking handles and lifting out. Cut and fit carpet. Push lid and trim assembly back into place



1: The aperture dimension 203 mm has a fixing tolerance between 203 to 205 mm